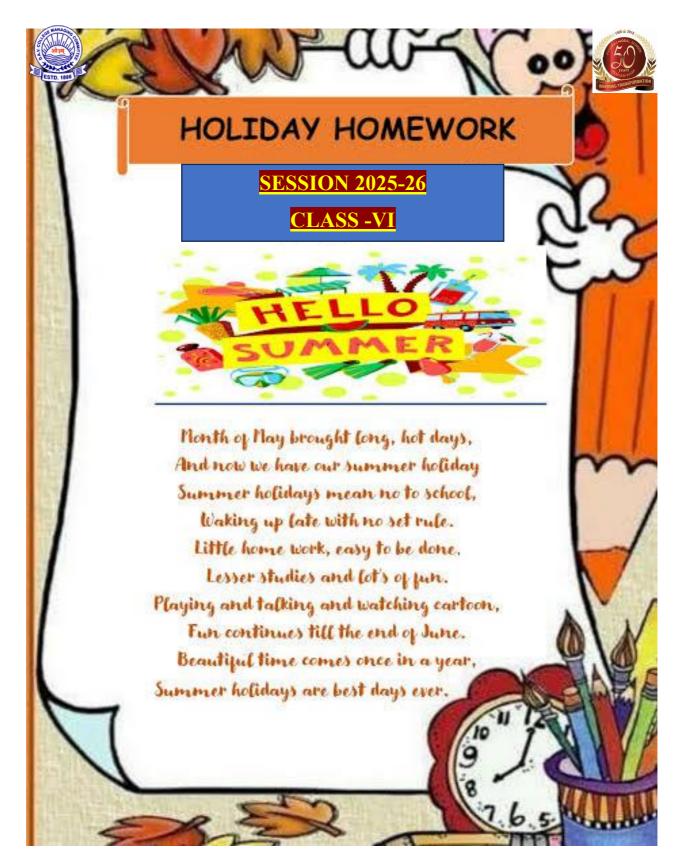
HANSRAJ MODEL SCHOOL PUNJABI BAGH NEW DELHI



HOLIDAYS HOMEWORK

SESSION (2025-26)

CLASS-VI

Dear students "Learning is the beginning of health. Learning is the beginning of wealth. Learning is the beginning of spirituality.

Searching and learning is where the miracle process all begins."

The most awaited vacation is about to begin!! Summer vacation brings easy mornings, relaxing afternoons and playful evenings. It also brings a good time to plunge into the sea of imagination and creativity. So, let's get ready to learn something new every day.



Vacations have a charm of their own. We can strive to make our vacations not only fun filled but also sustainable and eco-friendly.





So, we are sharing a green homework checklist:

*Make sure that you do not litter the hills and beaches.

*Observe keenly the flora and fauna of the place you visit.

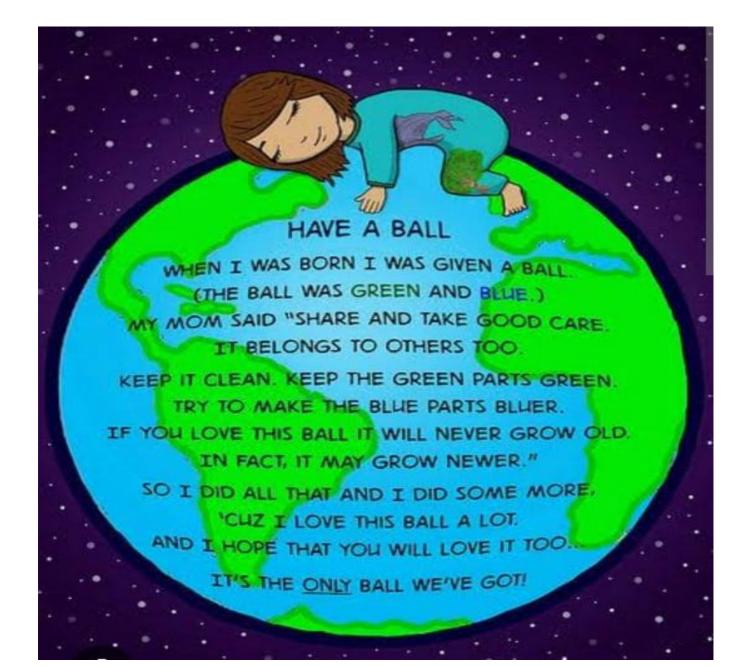
*Interact with locals like boatmen, farmers, fishermen, porters to

know more about the region.

*Collect locally made souvenirs to encourage craftsmen. *Try to visit unexplored places and hike on nature trails.

*Try to sample local cuisine.

Schedule your time for activities so that there is no piling up for the last moment. Holiday homework should be your authentic creative work.



ENGLISH

Summer holidays are a wonderful time to relax, spend time with family, and explore new hobbies. To help you stay connected with learning, this holiday homework includes a variety of enjoyable and enriching activities. It is designed to revise key concepts, spark creativity, and make learning fun during your break.

Project work

Theme-Living Green, Sustainable tomorrow


Think green, act green, live green! This summer, let's become Earth heroes by learning how small actions can lead to big changes for a sustainable world.

Nature diary

1. Create a "Nature Diary" for a month. Each day draw or stick a leaf, flower or photo and write a few sentences in English describing

- What it is?
- Where you found it?
- How it helps the Earth?

Make a beautiful diary cover



Important Note- *Revise the syllabus covered in the Month of April and May thoroughly.*

हिंदी

* A4 साइज़ शीट पर औषधीय पौधों (तुलसी, नीम, कड़ीपता, सदाबहार आदि) की पत्तियों से वृक्ष बनाएँ तथा उन पत्तियों के नाम भी लिखें।

* अप्रैल तथा मई माह में करवाए गए पाठ्यक्रम की पुनरावृत्ति (revision) करें।

MATHS

Plan a Green Patch

Roll No. 1-10: Draw a layout of a School.
Roll No. 11-20: Draw a layout of a multistorey building.
Roll No. 21-30: Draw a layout of a garden/ park.
Roll No. 31 and above: Draw a layout of a Sports Complex.
(To be done on the A-3 Size Sheet)

* Draw a layout as allotted to your rolls either rectangular or square (e.g.10m x 12m) using squared sheet paper.

* Find the area and perimeter by counting no. of squares of each rectangular/square zone.

* Add small flower beds (circles or semi- circles) for aesthetic enhancement.

* Use green- coloured paper or plant cutouts to decorate.

Shop A | Shop B | Walkway | Shop C I I I Food Ct | Walkway | Shop D I I Parking | Entrance | Restrm

Sample of a mall for <u>reference</u>

Important Note:

- *Revise the syllabus covered during the month of April and May.*
- Solve 10 quick mental math questions daily to sharpen your calculation speed and accuracy.



1 . ए-3 शीट पर स्वामी श्रद्धानन्दजी अथवा स्वामी दयानन्दजी का चित्र बनाकर या चिपकाकर उनके विषय मे पाँच वाक्य लिखिए ।

2. सुबह उठकर तथा रात्रि मे सोने से पहले पाँच बार गायत्री मन्त्र का जाप करें। अप्रैल तथा मई माह में करवाए गए पाठ्यक्रम की पुनरावृत्ति (revision) करें।

संस्कृतम्

<u>वृक्षसंरक्षण</u>

> वृक्ष रक्षा पर A 4 size sheet पर पोस्टर बनाएं एवं उस पर संस्कृत में श्लोक या सूक्ति भी लिखें।

अप्रैल एवं मई माह में करवाए गए पाठ्यक्रम की पुनरावृत्ति (revision) करें।

General Science

A Green Future for Sustainability

A green future for sustainability aims to create a balanced planet by aligning human needs with the environment's capacity to renew and heal itself. To achieve this, we must adopt practices such as recycling, reducing waste, and using eco-friendly products.

Keeping this in mind, we have prepared the following holiday homework:

Holiday Homework Activities:

Roll no.1–10: Wonders from E-scrap: - Use electronic waste like old charger, CD, wire etc to make model, toy, robot or piece of art.

Roll no.11–20: Green Quiz Board (Game): - Use cardboard to create quiz board with pockets or flaps or even snake and ladder game.

Write ecofriendly questions and enjoy the game.

Roll no.21–30: Rainwater Harvesting Model

A small working model showing how rainwater can be collected and reused to promote water conservation awareness.

Roll no.31 onwards: Five Friendly Habits for a Sustainable Lifestyle (Anchor Chart):-

Make an anchor chart by attaching atleast five A-4 size sheets with ribbons and write five friendly habits for sustainable lifestyle and also paste pictures.

Note:

Revise the syllabus covered during the months of April and May - lesson 1, 3 and 7. Read all the chapters thoroughly.







SOCIAL SCIENCE

As a part of our Social Science projects, we will create models that showcase sustainable development practices. These models encourage students to demonstrate innovative solutions for better future, highlighting the importance of protecting our environment.



1.Roll No -1 to 10: **Sustainable Earth Model**: Create a 3D model of Earth showcasing renewable energy sources, green spaces, and eco-friendly practices.

2. Roll no- 11 to 20: **Solar System Model:** Create a model of the Solar System highlighting various planets of the solar system. Also mention the names of the scientist behind the discoveries.

3. Roll no- 21 to 30: **Eco-Friendly City Model**: Design a model of a sustainable city with green buildings, solar panels, and efficient transportation.

4. Roll no- 31 till last Roll no: Smart city with a **Sustainable Community Model**: Build a model of a sustainable community with eco-friendly homes, community gardens, and recycling facilities.



Material Required

- Recycled materials e.g., plastic bottles, Cardboard, clay, paper mache , or digital modeling tools

Natural materials-like leaves, natural clay, twigs etc

Sustainable material like bamboo, recycled paper, plant-based materials etc.

Paint, markers, or other decorative materials.

Revise the syllabus covered during the months of April and May-lesson 2,8,21 and 22. Read all the chapters thoroughly.

ART EDUCATION

1. Class 6th A and B - Make a landscape painting in oil pastel colour A -3 size sheet.

2. Class 6th C, D and E - Make any flower painting A-3 size sheet.

 Class 6th F and G - Make an object painting (Should be minimum 3 objects like glass, bowl and apple or orange) A- 3 size sheet.

4. Class 6th H and I - Make a Village scene in oil pastel colour A- 3 size sheet

INSTRUMENTAL MUSIC

- **1.** Conga rhythm practise
- 2. Flute song practise
- 3. Guitar chords in different rhythm pattern

To practice fasten finger on keyboard

Alankar -1- 5. Western music scale- C D E F G A B C

Keyboard students to practice of all given notations as -vande mataram

Western music scale task 1-3

Class 6th-ryrhemic practice of above said notations.

